# **CRAT Calculator**

<u>C</u>haritable <u>R</u>emainder <u>A</u>nnuity <u>T</u>rust



Prepared For: Bob Sample

Prepared On: Saturday, October 19, 2024

Illustration #4



# **Disclaimer**

This PowerPoint was prepared based upon an illustration produced with EstateView software by a mechanized system that is intended to illustrate and explain an estate planning or related concept.

This presentation should not be relied upon for accuracy, strategy selection or guidance, and should be carefully reviewed by an appropriate professional before making any decision regarding to your financial or tax situation or estate plan.

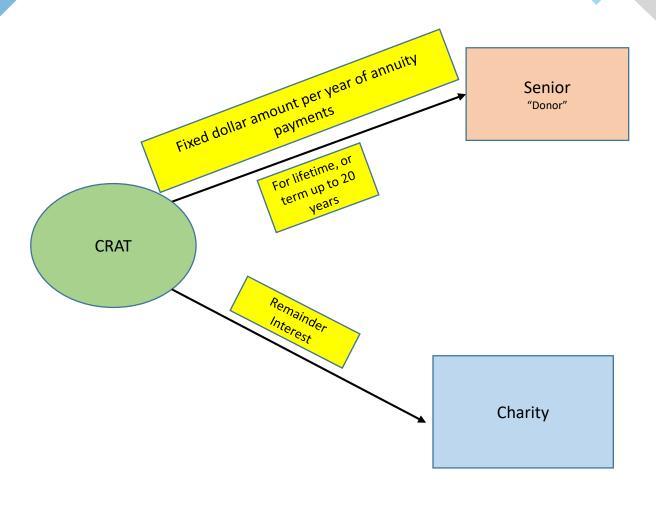
Potential distortion can occur with respect to intended and actual results due to the use of computerized models and human error in the use of software or programming and the resulting illustrations. EstateView specifically disclaims any liability or obligation for any inaccuracy or deviation between what is illustrated, what the tax law may be, and the expected or actual results.

## **Executive Summary**

- This is an illustration of a Charitable Remainder Annuity Trust (CRAT), which involves the creation of a lifetime Trust with a gift of \$20,000,000, which will pay the Grantor 5.00% annually (\$1,000,000) for the longer of the lives of Bob (age 70) and Mary (age N/A).
- The Internal Revenue Code expressly provides for each Grantor to make a gift of a remainder interest in property in the form of a CRAT, while retaining a qualified retained annual payment right.
- In this case, the Grantor receives **annual** payments, for a specified number of years, based upon a percentage of the initial fair market value of the assets placed in trust. Additionally, the gift to the Trust will usually generate an income tax charitable deduction for the Grantor.
- The slide entitled "CRAT Details," projects the income tax savings and some other financial numbers on a yearly basis for a term of 20 years years.



# **Anatomy of a CRAT**





### **Important Characteristics of CRATs, CRUTs, and NIMCRUTs**

	CRAT	CRUT	Flip-NIMCRUT
Minimum Annual Payment	Yes	No 71	No 📲
Pays Greater Amounts if Values Increase	No 📲	Yes	Yes
Annual Valuations Required *If there is an independent Trustee, real estate (and other non-marketable assets) may be valued by the Trustee instead of by a current qualified appraisal.	No Ide	Yes 📲	Yes
Payments Can Be Deferred (NIMCRUT and Flip-NIMCRUT)	No 🕶	No 📲	Yes
"5% Probability of Exhaustion Test" Applies	Yes <b>7</b> 1	Yes 📲	No Ide
10% Minimum Remainder Requirement	Yes	Yes	Yes



# **Assumptions Overview**

Transfer Date:	10/19/2024
Highest Available § 7520 Rate:	5.40%
Number of Lives:	One
Grantor Age (Nearest Birthday):	70
2nd Life Age (Nearest Birthday):	N/A
Table Life Expectancy:	15.4
Term of CRAT:	20 years
Grantor Yr of Death:	90
2nd Life Yr of Death:	N/A
Mortality Table:	Table2010CM

Payout Rate:	5.00%
Annual Growth Rate:	5.40%
Income Tax Rate:	37.00%
Trust Value:	\$20,000,000
Time Value of Money, Illustration, Rate:	6.20%



### CRAT – Calculation Results

### Inception

#### **CRAT**

CRAT Value \$20,000,000

Annual Growth Rate 5.40%

Payout Rate 5.00% \$1,000,000



### After 20 years

#### **CRAT**

CRAT Value \$22,761,788 <u>Year 1</u>

John has put \$20,000,000 into the CRAT.

Years 1 to 20

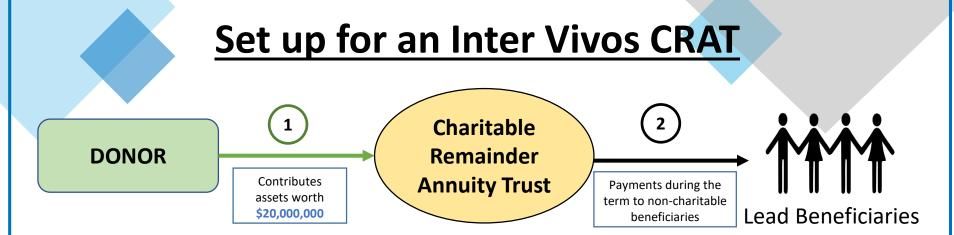
The CRAT makes annual payments to John or his family.

Year 20

The CRAT pays \$22,761,788 to charity

John receives an income tax deduction of \$7,949,839 - remainder interest actuarially required to equal 10 percent of day one value.





Donor transfers \$20,000,000 assets to CRAT and receives income tax charitable deduction of approximately \$7,949,839. The Donor may also receive a gift tax charitable deduction if the contribution is considered to be a completed gift. Note that the gift is not complete if the Donor retains the right to change the charity with the remainder interest.

Assets may include:

- Cash
- Stocks & Bonds
- Real Estate

#### Not suitable for:

 Property subject to debt (unless the debt or the Grantor's liability for the debt is removed before the transfer)

Note regarding valuations: If unmarketable assets are transferred, the annual valuation must be performed by either an independent trustee or a qualified appraisal from a qualified appraiser. Therefore, if unmarketable assets are transferred to the trust it is likely advisable to select an independent trustee to avoid the annual costs associated with hiring an appraiser.

Trust makes payments of a fixed annual (semi annual, quarterly or monthly) dollar amount of \$1,000,000 to the Donor or other non-charitable beneficiaries for Donor's lifetime or a term of a term of 20 years years.

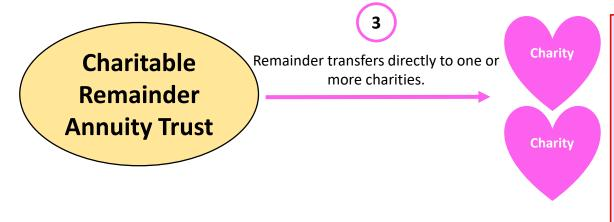
The total payments to the Donor or other non-charitable beneficiaries are projected to be \$20,800,000.

The CRAT is a tax-exempt entity and does not pay tax on the gain from the sale of an appreciated asset. But be aware that CRATs are subject to the 100% tax on unrelated business taxable income.

Beneficiaries are taxed on distributions from the trust. The income from the trust is considered to come out "worst-first," with distributions meaning from the highest tax-rate class first.



### **After the CRAT Term Ends**



# 5% Probability of Exhaustion Test Warning:

The "5% Probability of Exhaustion Test" applies to CRATs. There must be less than a 5% chance that the Trust assets will be exhausted before the end of the term, based upon the IRS table calculations. If the CRAT fails this Test, then no charitable deduction will be allowed.

The probability of exhaustion is **0.00%**.

The Remainder Value is projected to be \$22,761,788 which is transferred directly to one or more charities.



# Pre-plan to Create a Testamentary CRAT



CRAT is funded after death of Grantor with specific or residual estate assets worth \$20,000,000. The Estate of Donor receives an estate tax charitable deduction of approximately \$7,949,839.

#### Assets may include:

- Cash
- Stocks & Bonds
- Real Estate

#### Not suitable for:

 Property subject to debt (unless the debt or the Estate's liability for the debt is removed before the transfer)

<u>Note regarding valuations:</u> If unmarketable assets are transferred, the annual valuation must be performed by either an independent trustee or a qualified appraisal from a qualified appraiser.

Therefore, if unmarketable assets are transferred to the trust it is likely advisable to select an independent trustee to avoid the annual costs associated with hiring an appraiser.

Trust makes payments of a 5.00% fixed percentage of the net fair market value of the property under the trust, valued and paid Term, to non-charitable beneficiaries for a term of 20 years.

The total payments to non-charitable beneficiaries are projected to be \$20,800,000.

The CRAT is a tax-exempt entity and does not pay tax on the gain from the sale of an appreciated asset. But be aware that CRATs are subject to the 100% tax on unrelated business taxable income.

Beneficiaries are taxed on distributions from the trust. The income from the trust is considered to come out "worst-first" with distributions, meaning from the highest tax-rate class first.

The remaining assets after the payment term are transferred to charity or charities.



## **After the CRAT Term Ends**

Charitable Remainder Annuity Trust 3

Remainder transfers directly to one or more charities.



The Remainder Value is projected to be \$22,761,788 which is transferred directly to one or more charities.

# **CRAT Summary**

CRAT #		Те	rm of CRAT	Number	of Lives	Grantor	Age	S	urvivor Age
#4			20	Or	ne	70			N/A
			Contribution Amount	1 <sup>st</sup> Yr Pa Ra	•	7520 Rate			
			\$20,000,000	5.0	0%	5.40%			
IRS Table Life Expectancy		ear of Death	Actual Life Expectancy	Growt	h Rate	Total Annuity Payments	Illustra End Va		Year 1 Income Tax Savings
15.4		20	110	5.4	0%	\$20,800,000	\$22,761	.,788	\$2,941,440
Annual Annu Amount	iity	An	nuity Factor	7520 Rep Value of	'	7520 Repo Charita Remain	ble		obability of Exhaustion
\$1,000,000	)		12.0502	\$12,05	50,161	\$7,949,	839		0.00%
Actual Prese	nt Val	ue	Yr 1 Tax Savings	s + Actual	Actual P	resent Value o	of Act	ual Pre	esent Value of

Actual Present Value Discount Rate	Yr 1 Tax Savings + Actual PV of Annuity	Actual Present Value of Annuity	Actual Present Value of Remainder
6.20%	\$14,497,705	\$11,556,264	\$7,543,164



# **CRAT Details Table**

Show Ev	,				Death				
Year Y	ear#	Survivor Ag	e Beginning Value	Growth	Annuity Amount*	End Value	Yr 1 Pmt Rate PV	of Annuity Payments	PV of Remainder
2025	1	0	\$20,000,000.00	\$216,000.00	\$200,000.00	\$20,016,000.00	5.00%	\$189,753.32	\$18,990,512.33
2026	2	0	\$20,016,000.00	\$1,080,864.00	\$1,000,000.00	\$20,096,864.00	5.00%	\$1,089,911.39	\$18,090,354.27
2027	3	0	\$20,096,864.00	\$1,085,230.66	\$1,000,000.00	\$20,182,094.66	5.00%	\$1,943,951.30	\$17,236,314.36
2028	4	0	\$20,182,094.66	\$1,089,833.11	\$1,000,000.00	\$20,271,927.77	5.00%	\$2,754,235.85	\$16,426,029.81
2029	5	0	\$20,271,927.77	\$1,094,684.10	\$1,000,000.00	\$20,366,611.87	5.00%	\$3,523,006.77	\$15,657,258.89
2030	6	0	\$20,366,611.87	\$1,099,797.04	\$1,000,000.00	\$20,466,408.91	5.00%	\$4,252,390.94	\$14,927,874.72
2031	7	0	\$20,466,408.91	\$1,105,186.08	\$1,000,000.00	\$20,571,594.99	5.00%	\$4,944,406.28	\$14,235,859.37
2032	8	0	\$20,571,594.99	\$1,110,866.13	\$1,000,000.00	\$20,682,461.12	5.00%	\$5,600,967.33	\$13,579,298.33
2033	9	0	\$20,682,461.12	\$1,116,852.90	\$1,000,000.00	\$20,799,314.02	5.00%	\$6,223,890.52	\$12,956,375.13
2034	10	0	\$20,799,314.02	\$1,123,162.96	\$1,000,000.00	\$20,922,476.98	5.00%	\$6,814,899.24	\$12,365,366.41
2035	11	0	\$20,922,476.98	\$1,129,813.76	\$1,000,000.00	\$21,052,290.74	5.00%	\$7,375,628.58	\$11,804,637.07
2036	12	0	\$21,052,290.74	\$1,136,823.70	\$1,000,000.00	\$21,189,114.44	5.00%	\$7,907,629.85	\$11,272,635.80
2037	13	0	\$21,189,114.44	\$1,144,212.18	\$1,000,000.00	\$21,333,326.62	5.00%	\$8,412,374.89	\$10,767,890.77
2038	14	0	\$21,333,326.62	\$1,151,999.64	\$1,000,000.00	\$21,485,326.26	5.00%	\$8,891,260.13	\$10,289,005.53
2039	15	0	\$21,485,326.26	\$1,160,207.62	\$1,000,000.00	\$21,645,533.88	5.00%	\$9,345,610.45	\$9,834,655.21
2040	16	0	\$21,645,533.88	\$1,168,858.83	\$1,000,000.00	\$21,814,392.71	5.00%	\$9,776,682.86	\$9,403,582.80
2041	17	0	\$21,814,392.71	\$1,177,977.21	\$1,000,000.00	\$21,992,369.92	5.00%	\$10,185,669.96	\$8,994,595.70
2042	18	0	\$21,992,369.92	\$1,187,587.98	\$1,000,000.00	\$22,179,957.90	5.00%	\$10,573,703.27	\$8,606,562.40
2043	19	0	\$22,179,957.90	\$1,197,717.73	\$1,000,000.00	\$22,377,675.63	5.00%	\$10,941,856.31	\$8,238,409.36
2044	20	0	\$22,377,675.63	\$1,208,394.48	\$1,000,000.00	\$22,586,070.11	5.00%	\$11,291,147.62	\$7,889,118.04
2045	21	0	\$22,586,070.11	\$975,718.23	\$800,000.00	\$22,761,788.34	5.00%	\$11,556,264.36	\$7,543,164.04



## **Conclusion**

#### Thank you!

Taking the time to learn about Charitable Remainder Annuity Trusts (CRATs) is an important step to understanding your estate plan.

This presentation was generated by EstateView, software crafted to measure, design, illustrate & educate planners and their clients.

Do you have any questions or comments about the plan covered in this presentation?

We encourage you to reach out to discuss your specific situation in more detail with your trusted advisors:



[Planner Name] – [Planner Title] [Planner's firm name] [Planner email address]

